

# **S**ESSION PLAN

## \*Lecture / Tutorial / Laboratory / Workshop

# (\* DELETE AS APPROPRIATE)

Course Particulars	
#: CR-226	Title: Introduction to E-business

	Session Particulars		
#:1	Title: Browsing the Net	Hrs: 3	

LEARNING OUTCOMES / ABILITIES GAINED*		
#	Outcome Description	
1	Introduction to internet browser, Internet server, Domain name space	
2	Web sites and Hyper text markup language	
3	Using Search engines, URLS	
4	Effective Search, Manual Search, Category	
5		
6		
7		
8		
9		
10		
11		
12		
13		
14		
15		

**Prepared by** 

Designation

Name: Nermine Salah

Sign:

Date 25/11/2010

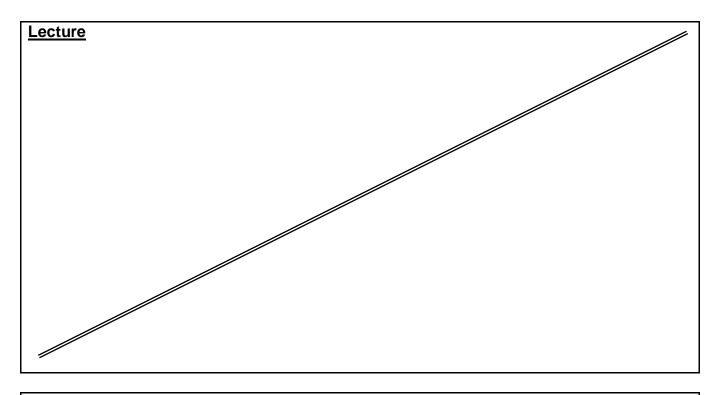
Approved by

Designation

Name Dr. Walid Rabia

Sign

Date 25/11/2010



## **Source Material:**

FrontPage XP Tutorials.

**Notes and Handouts.** 

Lab Sheets for each sections.

## **Supplementary Material:**

Data show is used for viewing implementation. white board is always used for explanation.

## **Educational Resources:**



# **S**ESSION PLAN

## \*Lecture / Tutorial / Laboratory / Workshop

# (\* DELETE AS APPROPRIATE)

Course Particulars	
#: CR-226	Title: Introduction to E-business

	Session Particulars		
#	<sup><u>+</u></sup> :2	Title: Electronic Mail	Hrs: 3

LEARNING OUTCOMES / ABILITIES GAINED*		
#	Outcome Description	
1	Introduction to E-mail	
2	Pop e-mail, Web Based E-mail	
3	Manage E-mail S/W ( Navigation Messenger , Outlook Express)	
4	E-mail main Features.	
5	Describe E-mail Function.	
6	E-mail Advantage and limitations	
7		
8		
9		
10		
11		
12		
13		
14		
15		

## **Prepared by**

Designation

Name: Nermine Salah

Sign:

Date 25/11/2010


Approved by

Designation

Name Dr. Walid Rabia

Sign

Date 25/11/2010



## **Source Material:**

FrontPage XP Tutorials.

**Notes and Handouts.** 

Lab Sheets for each sections.

## **Supplementary Material:**

Data show is used for viewing implementation. white board is always used for explanation.

## **Educational Resources:**



# **S**ESSION PLAN

## \*Lecture / Tutorial / Laboratory / Workshop

# (\* DELETE AS APPROPRIATE)

	Course Particulars
#: CR-226	Title: Introduction to E-business

	Session Particulars		
#:3	Title: Create Web site using Front page XP	Hrs: 3	

	LEARNING OUTCOMES / ABILITIES GAINED*
#	Outcome Description
1	Introduction to front page, html
2	Create New Web Site, Identify The structure of the site
3	Identify Hyperlinks
4	Text and Graphic Format
5	View and edit html code
6	Preview Web site within front page, Internet Explorer
7	
8	
9	
10	
11	
12	
13	
14	
15	

**Prepared by** 

Designation

Name: Nermine Salah

Sign:

Date 25/11/2010

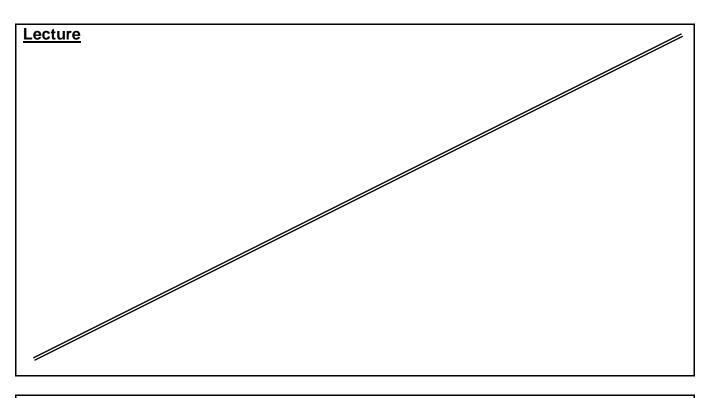
**Approved by** 

Designation

Name Dr. Walid Rabia

Sign

Date 25/11/2010



#### Source Material:

FrontPage XP Tutorials.

Notes and Handouts.

Lab Sheets for each sections.

## **Supplementary Material:**

Data show is used for viewing implementation. white board is always used for explanation.

## **Educational Resources:**



# **SESSION PLAN**

## \*Lecture / Tutorial / Laboratory / Workshop

# (\* DELETE AS APPROPRIATE)

Course Particulars	
#: CR-226	Title: Introduction to E-business

	Session Particulars	
#:4	Title: Formatting techniques and manipulating tables	Hrs: 3

	LEARNING OUTCOMES / ABILITIES GAINED*
#	Outcome Description
1	Applying Themes to web Site
2	Inserting Table , Row , column
3	Modifying cell and table properties
4	
5	
6	
7	
8	
9	
10	
11	
12	
13	
14	
15	

**Prepared by** 

Designation

Name: Nermine Salah

Sign:

Date 25/11/2010

Approved by


Designation

Name Dr. Walid Rabia

Date 25/11/2010

1 of 2 MPC3/3-1

Sign



## **Source Material:**

FrontPage XP Tutorials.

**Notes and Handouts.** 

Lab Sheets for each sections.

## **Supplementary Material:**

Data show is used for viewing implementation. white board is always used for explanation.

## **Educational Resources:**



# **S**ESSION PLAN

## \*Lecture / Tutorial / Laboratory /- Workshop

# (\* DELETE AS APPROPRIATE)

Course Particulars	
#: CR-226	Title: Introduction to E-business

Session Particulars		
#:5	Title: Usage of Graphic & Multimedia	Hrs: 3

LEARNING OUTCOMES / ABILITIES GAINED*		
#	Outcome Description	
1	Using Clipart, Control Pictures.	
2	Using Animated GIF	
3	Inserting, Editing video clips	
4	Apply Background Sound to the web	
5		
6		
7		
8		
9		
10		
11		
12		
13		
14		
15		

**Prepared by** 

Designation

Name: Nermine Salah

Sign:

Date 25/11/2010

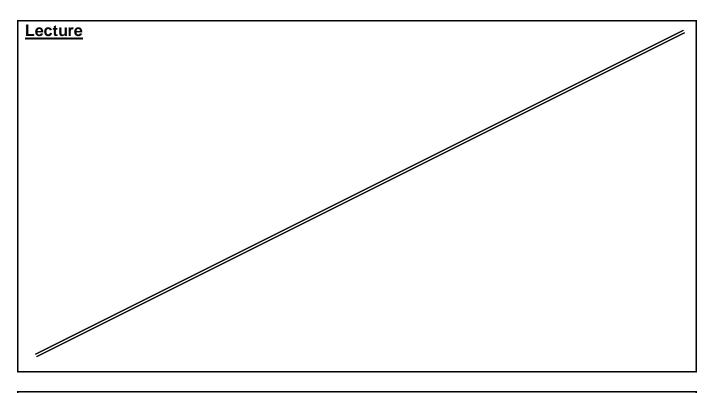
**Approved by** 

Designation

Name Dr. Walid Rabia

Sign

Date 25/11/2010



## **Source Material:**

FrontPage XP Tutorials.

**Notes and Handouts.** 

Lab Sheets for each sections.

## **Supplementary Material:**

Data show is used for viewing implementation. white board is always used for explanation.

## **Educational Resources:**



# **SESSION PLAN**

## \*Lecture / Tutorial / Laboratory /- Workshop

# (\* DELETE AS APPROPRIATE)

Course Particulars		
#: CR-226	Title: Introduction to E-business	

Session Particulars	
Title: Identification of Bookmark , Image Map & Hyperlink	Hrs: 3

LEARNING OUTCOMES / ABILITIES GAINED*		
#	Outcome Description	
1	Link To current Web Sit	
2	Link To file on FTP	
3	Create, Edit Bookmarks	
4	Link To Book mark in current site or in another Web Site	
5	Create Image Map	
6	Create E-mail Hyperlink	
7		
8		
9		
10		
11		
12		
13		
14		
15		

**Prepared by** 

Designation

Name: Nermine Salah

Sign:

Date 25/11/2010


**Approved by** 

Designation

Name Dr. Walid Rabia

Sign

Date 25/11/2010



## **Source Material:**

FrontPage XP Tutorials.

**Notes and Handouts.** 

Lab Sheets for each sections.

## **Supplementary Material:**

Data show is used for viewing implementation. white board is always used for explanation.

## **Educational Resources:**



# **SESSION PLAN**

## \*Lecture / Tutorial / Laboratory / Workshop

# (\* DELETE AS APPROPRIATE)

Course Particulars		
#: CR-226	Title: Introduction to E-business	

Session Particulars		
#:7	Title: Lab Exam	Hrs: 3

LEARNING OUTCOMES / ABILITIES GAINED*		
#	Outcome Description	
1	Lab Exam	
2		
3		
4		
5		
6		
7		
8		
9		
10		
11		
12		
13		
14		
15		

**Prepared by** 

Designation

Name: Nermine Salah

Sign:

Date 25/11/2010


Approved by

Designation

Name Dr. Walid Rabia

Sign

Date 25/11/2010



## **Source Material:**

FrontPage XP Tutorials.

**Notes and Handouts.** 

Lab Sheets for each sections.

## **Supplementary Material:**

Data show is used for viewing implementation. white board is always used for explanation.

## **Educational Resources:**



Department of : E-Commerce

# **SESSION PLAN**

## \*Lecture / Tutorial / Laboratory / Workshop

# (\* DELETE AS APPROPRIATE)

Course Particulars		
#: CR-226	Title: Introduction to E-business	

	Session Particulars	
#:8	Title: Introducing Microsoft Front Page Components	Hrs: 3

LEARNING OUTCOMES / ABILITIES GAINED*		
#	Outcome Description	
1	Inserting Hover Buttons	
2	Customize Hover Button Effects	
3	Add Scrolling Marquee	
4	Modifying Marquee Speed, Direction, Alignment, Control looping	
5	Using Page Transactions	
6	Animate paragraph or text with Dynamic HTML	
7		
8		
9		
10		
11		
12		
13		
14		
15		

**Prepared by** 

Designation

Name :Nermine Salah

Sign:

Date 25/11/2010

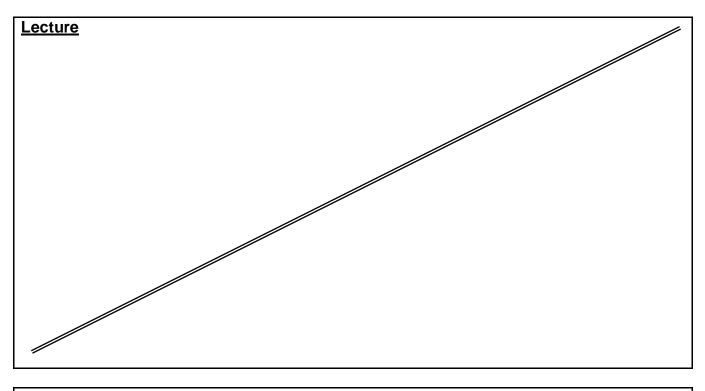
**Approved by** 

Designation

Name Dr. Walid Rabia

Sign

Date 25/11/2010



### Source Material:

FrontPage XP Tutorials.

**Notes and Handouts.** 

Lab Sheets for each sections.

#### Supplementary Material:

Data show is used for viewing implementation. white board is always used for explanation.

## **Educational Resources:**



Department of : E-Commerce

# **S**ESSION PLAN

## \*Lecture / Tutorial / Laboratory / Workshop

# (\* DELETE AS APPROPRIATE)

Course Particulars	
#: CR-226	Title: Introduction to E-business

	Session Particulars	
#:9	Title: Using Frames, Managing Web Site	Hrs: 3

Learning Outcomes / Abilities Gained*		
#	Outcome Description	
1	Advantage and disadvantage of using frame	
2	Create frame sets	
3	Define Banners , Contents , main Page	
4	Verify Hyperlinks, Fix Broken Files	
5	Using Search & Replace within Entire Web	
6		
7		
8		
9		
10		
11		
12		
13		
14		
15		

**Prepared by** 

Designation

Name :Nermine Salah

Sign:

Date 25/11/2010


**Approved by** 

Designation

Name Dr. Ahmed El Ragal

Sign

Date 25/11/2010



### Source Material:

FrontPage XP Tutorials.

**Notes and Handouts.** 

Lab Sheets for each sections.

#### Supplementary Material:

Data show is used for viewing implementation. white board is always used for explanation.

## **Educational Resources:**



Department of : E-Commerce

# **S**ESSION PLAN

## \*Lecture / Tutorial / Laboratory / Workshop

# (\* DELETE AS APPROPRIATE)

Course Particulars	
#: CR-226	Title: Introduction to E-business

	Session Particulars	
#:10	Title: Steps followed for Importing , Publishing Web site	Hrs: 3

LEARNING OUTCOMES / ABILITIES GAINED*		
#	Outcome Description	
1	Steps to Import Web Sites	
2	Steps to Publish Web Sites	
3		
4		
5		
6		
7		
8		
9		
10		
11		
12		
13		
14		
15		

## **Prepared by**

Designation

Name :Nermine Salah

Sign:

Date 25/11/2010


Approved by

Designation

Name Dr. Walid Rabia

Sign

Date 25/11/2010



### Source Material:

FrontPage XP Tutorials.

**Notes and Handouts.** 

Lab Sheets for each sections.

#### Supplementary Material:

Data show is used for viewing implementation. white board is always used for explanation.

## **Educational Resources:**



Department of : E-Commerce

# **S**ESSION PLAN

## \*Lecture / Tutorial / Laboratory / Workshop

# (\* DELETE AS APPROPRIATE)

Course Particulars		
#: CR-226	Title: Introduction to E-business	

	Session Particulars	
#:11	Title: Evaluating Criteria for good site design	Hrs: 3

LEARNING OUTCOMES / ABILITIES GAINED*		
#	Outcome Description	
1	Plan the Web Site	
2	Design Site With Easy Navigation	
3	Make Site Address Portable	
4	Specify Physical shape and size of picture files	
5	Use Relevant Text To Improve sites listing within the internet search engine	
6	Add Meta Tags Within Front Page	
7		
8		
9		
10		
11		
12		
13		
14		
15		

**Prepared by** 

Designation

Name :Nermine Salah

Sign:

Date 25/11/2010


Approved by

Designation

Name Dr.Walid Rabia

Sign

Date 25/11/2010



### Source Material:

FrontPage XP Tutorials.

**Notes and Handouts.** 

Lab Sheets for each sections.

#### Supplementary Material:

Data show is used for viewing implementation. white board is always used for explanation.

## **Educational Resources:**



Department of : E-Commerce

# **S**ESSION PLAN

## \*Lecture / Tutorial / Laboratory / Workshop

# (\* DELETE AS APPROPRIATE)

Course Particulars	
#: CR-226	Title: Introduction to E-business

	Session Particulars	
#:10	Title: Steps followed for Importing , Publishing Web site	Hrs: 3

LEARNING OUTCOMES / ABILITIES GAINED*		
#	Outcome Description	
1	Steps to Import Web Sites	
2	Steps to Publish Web Sites	
3		
4		
5		
6		
7		
8		
9		
10		
11		
12		
13		
14		
15		

## **Prepared by**

Designation

Name :Nermine Salah

Sign:

Date 25/11/2010


Approved by

Designation

Name Dr. Walid Rabia

Sign

Date 25/11/2010



### Source Material:

FrontPage XP Tutorials.

**Notes and Handouts.** 

Lab Sheets for each sections.

#### **Supplementary Material:**

Data show is used for viewing implementation. white board is always used for explanation.

## **Educational Resources:**



Department of : E-Commerce

# **S**ESSION PLAN

## \*Lecture / Tutorial / Laboratory / Workshop

# (\* DELETE AS APPROPRIATE)

Course Particulars	
#: CR-226	Title: Introduction to E-business

	Session Particulars	
#:11	Title: Evaluating Criteria for good site design	Hrs: 3

LEARNING OUTCOMES / ABILITIES GAINED*		
#	Outcome Description	
1	Plan the Web Site	
2	Design Site With Easy Navigation	
3	Make Site Address Portable	
4	Specify Physical shape and size of picture files	
5	Use Relevant Text To Improve sites listing within the internet search engine	
6	Add Meta Tags Within Front Page	
7		
8		
9		
10		
11		
12		
13		
14		
15		

**Prepared by** 

Designation

Name :Nermine Salah

Sign:

Date 25/11/2010


Approved by

Designation

Name Dr.Walid Rabia

Sign

Date 25/11/2010



### Source Material:

FrontPage XP Tutorials.

**Notes and Handouts.** 

Lab Sheets for each sections.

#### **Supplementary Material:**

Data show is used for viewing implementation. white board is always used for explanation.

## **Educational Resources:**



Department of : E-Commerce

# **S**ESSION PLAN

## \*Lecture / Tutorial / Laboratory / Workshop

# (\* DELETE AS APPROPRIATE)

Course Particulars	
#: CR-226	Title: Introduction to E-business

	Session Particulars	
#:12	Title: Application on successful websites	Hrs: 3

Learning Outcomes / Abilities Gained*		
#	Outcome Description	
1	Application on successful websites (eg. Amazon, E-Bay, Dell,)	
2 3		
3		
4		
5		
6		
7		
8		
9		
10		
11		
12		
13		
14		
15		

**Prepared by** 

Designation

Name :Nermine Salah

Sign:

Date 25/11/2010


Approved by

Designation

Name Dr..Walid Rabia

Sign

Date 25/11/2010



### Source Material:

FrontPage XP Tutorials.

**Notes and Handouts.** 

Lab Sheets for each sections.

#### **Supplementary Material:**

Data show is used for viewing implementation. white board is always used for explanation.

## **Educational Resources:**



Department of : E-Commerce

# **S**ESSION PLAN

## \*Lecture / Tutorial / Laboratory / Workshop

# (\* DELETE AS APPROPRIATE)

Course Particulars	
#: CR-226	Title: Introduction to E-business

	Session Particulars	
#:13	Title: Lab Project	Hrs: 3

Learning Outcomes / Abilities Gained*		
#	Outcome Description	
1	Project	
2		
3		
4		
5		
6		
7		
8		
9		
10		
11		
12		
13		
14		
15		

## **Prepared by**

Designation

Name :Nermine Salah

Sign:

Date 25/11/2010


## **Approved by**

Designation

Name Dr. Walid Rabia

Sign

Date 25/11/2010



### Source Material:

FrontPage XP Tutorials.

**Notes and Handouts.** 

Lab Sheets for each sections.

#### **Supplementary Material:**

Data show is used for viewing implementation. white board is always used for explanation.

## **Educational Resources:**



# **S**ESSION PLAN

## \*Lecture / Tutorial / Laboratory / Workshop

# (\* DELETE AS APPROPRIATE)

Course Particulars	
#: CR-226	Title: Introduction to E-business

I		Session Particulars	
	#:14	Title: Lab Project Presentation	Hrs: 3

LEARNING OUTCOMES / ABILITIES GAINED*		
#	Outcome Description	
1	Lab Project Presentation	
2		
3		
4		
5		
6		
7		
8		
9		
10		
11		
12		
13		
14		
15		

**Prepared by** 

Designation

Name :Nermine Salah

Sign:

Date 25/11/2010


Approved by

Designation

Name Dr. Walid Rabia

Sign

Date 25/11/2010



#### Source Material:

FrontPage XP Tutorials.

Notes and Handouts.

Lab Sheets for each sections.

## **Supplementary Material:**

Data show is used for viewing implementation. white board is always used for explanation.

## **Educational Resources:**



# **SESSION PLAN**

## \*Lecture / Tutorial / Laboratory / Workshop

# (\* DELETE AS APPROPRIATE)

Course Particulars		
#: CR-226	Title: Introduction to E-business	

Session Particulars		
#:15	Title: Project Presentation	Hrs: 3

	LEARNING OUTCOMES / ABILITIES GAINED*
#	Outcome Description
1	Project Presentation
2	
3	
4	
5	
6	
7	
8	
9	
10	
11	
12	
13	
14	
15	

## **Prepared by**

Designation

Name: Nermine Salah

Sign:

Date 25/11/2010

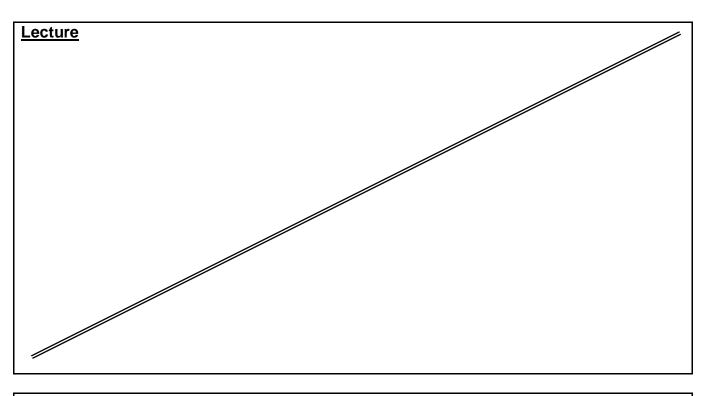
Approved by

Designation

Name Dr. Walid Rabia

Sign

Date 25/11/2010



#### Source Material:

FrontPage XP Tutorials.

Notes and Handouts.

Lab Sheets for each sections.

## **Supplementary Material:**

Data show is used for viewing implementation. white board is always used for explanation.

## **Educational Resources:**